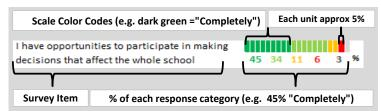
WARD J

MY VOICE, MY SCHOOL Parent/Guardian Survey 2019 Report

HOW TO READ THIS REPORT

SCHOOL RECOMMENDATION



RESPONSE RATE My School's Response Rate > 75%

Results not reported for schools with a response rate less than 25%.

• Response rate estimated by dividing the school's April 2019 enrollment by total number of children parents report having at the school.

How likely are parents to recommend this school, on a scale of 1 to 10?

My School's Average Score

8.6	
	8.6

64 25 7 **1**

63 24 6

48 29 15

59 24 12 3

59 28 9 1 3

50 32 12 **2**

4 4 %

2 %

%

% 4

%

SCHOOL COMMUNITY		
My School's Score	50	NEUTRAL

How much do you agree with the following statements about your child's school?

```
MOSTLY
       COMPLETELY
                                 A LITTLE
                                             NOT AT ALL
                                                          NO RESPONSE
SCALE:
```

The office staff greets visitors warmly
The support staff (custodians, clerks, cafeteria staff,
security) seem to care about the students
The school invites me to meetings and special school
events
I know what the important issues are in the school

I have opportunities to participate in making decisions that affect the whole school community

The teacher(s) provides suggestions for how to

PARENT-TEACHER PARTNERSHIP						
My School's Score	46	5 NEUTRAL				
How much do you agree with the following stat	ements abou	ıt your chil	'd's			
teacher ?						
SCALE: COMPLETELY MOSTLY A LITTLE	NOT AT	ALL N	O RESPONSE	Ξ		
.						
The teacher(s) respects me		16 4	2 2			
I am comfortable sharing my concerns with this				%		
teacher(s)	71	21 4	1 3			
My child will be more successful as an adult because				%		
of this teacher(s)		23 <u>6</u>	1 3			
The teacher(s) lets me know what they are working				%		
on in class		22 10	2 3			
The teacher(s) contacts me personally to discus	s my			%		
child (strengths, weaknesses, etc.)	55	24 14	42			

Network - ISP

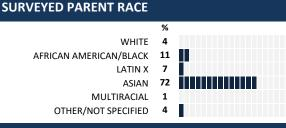
MEASURE SCORES

• Scores are calculated by aggregating the response items in that measure, giving more weight to those reponse items that are harder to agree with.

80-100	VERY STRONG
	STRONG
	NEUTRAL
20-39	WEAK
0-19	VFRY WFAK

SCORE SCALE

• Because schools are compared to other schools in the district, performance may be labeled "weak" despite having a majority of positive responses to individual items.



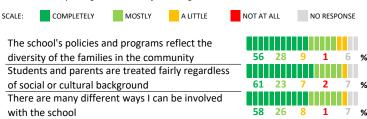
SCHOOL SAFETY

How much do you agree with the following statements about your child's					
SCALE: COMPLETELY MOSTLY A LITTLE NOT AT ALL			IO RESP	ONSE	
65	21	6	1	7	%
65	23	5	1	7	%
60	25	6	2	7	%
55	28	8	2	7	%
48	23	17	6	6	%
	NOT AT	NOT AT ALL 65 21 65 23 60 25 55 28	NOT AT ALL N 65 21 6 65 23 5 60 25 6 55 28 8	NOT AT ALL NO RESP 65 21 6 1 65 23 5 1 60 25 6 2 55 28 8 2	NOT AT ALL NO RESPONSE 65 21 6 1 7 65 23 5 1 7 60 25 6 2 7 55 28 8 2 7

QUALITY OF FACILITIES						
My School's Score	28	WEAK			۲	
How would you rate the quality of the following j	facilities at	your	scho	ol ?		
SCALE: EXCELLENT SATISFACTORY POOR	DON'T KN	OW/DN	A	NO RE	SPONS	δE
Your child's classroom	34	53	0	6	7	%
Access to technology	35	52	1	5	8	%
Gym	27	55	4	7	8	%
Food services/nutritious meals	19	57	9	8	7	%
Overall cleanliness of the school	36	50	3	4	7	%

ADDITIONAL ITEMS

How much do you agree with the following statements?



support my child in school